Indian Rocks Beach City, FL 2 Indian Rocks Beach City, FL (1233625) Geography: Place

COMMUNITY PROFILE

Indian Rocks Beach City, FL 2 Geography: Place

3,728 **Population**

0.66% Population

Growth

Average HH Size

1.92

Diversity

27.8

Median Age

Median HH Income

\$90,555

Median Home Value

\$545,306

Median Net Worth

\$259,803

Age < 18

9.6%

Age 18-64

60.2%

Age 65+

30.3%



13.3%

Services



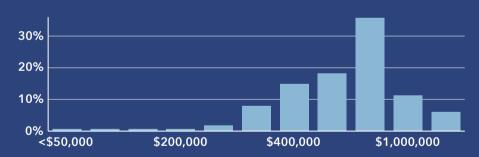
9.0% Blue Collar

White Collar

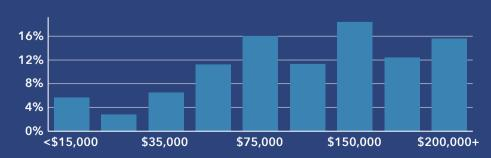
Mortgage as Percent of Salary



Home Value

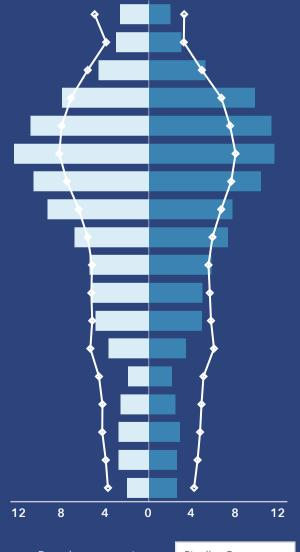


Household Income



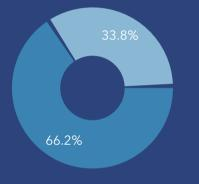
Source: Esri, ACS. Esri forecasts for 2022, 2017-2021, 2027.

Age Profile: 5 Year Increments



Pinellas County Dots show comparison to

Home Ownership



Own Rent



HS Diploma

Some College

Bach Degree

Educational Attainment



Assoc Degree

Grad Degree

Housing: Year Built



<1939 **1940-49 1**980-89 ■ 1990-99 2000-09 2010-19

● ≥ 2020

Commute Time: Minutes



© 2023 Esri

Source: This infographic contains data provided by Esri, ACS. The vintage of the data is 2022, 2017-2021, 2027.

©2023 Esri Page 1 of 1 March 14, 2023